

COVID-19 Vaccination Report - Two Rivers Health District : Dec 15, 2020 - Aug 30, 2021

The graphs depict the current status of COVID-19 vaccination in Two Rivers Public Health District (TRPHD) as of Aug 30, 2021. This includes residents of **Buffalo**, **Dawson**, **Franklin**, **Gosper**, **Harlan**, **Kearney & Phelps** counties (96.986). Of these, 81,216 persons are currently eligible for the vaccine (aged 12 years or more)¹. Currently, we are reporting vaccinated numbers by <u>total population</u> in TRPHD, to have a better sense of the overall vaccine coverage in the community.

- Graphs 1 & 2 show relative number of **residents of each county** who have received one or two shots of the vaccine from **Dec 15, 2020 Aug 30, 2021.**
 - **Graph 1** shows the number of **TRPHD residents (all ages)** per county, and orders counties by decreasing percentage of persons who received one or two doses of the vaccine.
 - **Graphs 2-6** shows the number of persons **aged 0-17**, **18-29**, **30-49**, **50-64** & **65+ years** in TRPHD, and orders each county by decreasing percentage of persons who received one dose and those fully vaccinated.
- Graph 7 tracks the daily number of TRPHD residents who received their first vaccine dose by age from 15 Dec, 2020 30 Aug 2021. Also shown is the cumulative number of residents who have received their first dose of COVID vaccine in this time.
- The **table** describes the **proportion of persons vaccinated** by age, further desegregated by county of residence.

<u>Key Takeaways</u>

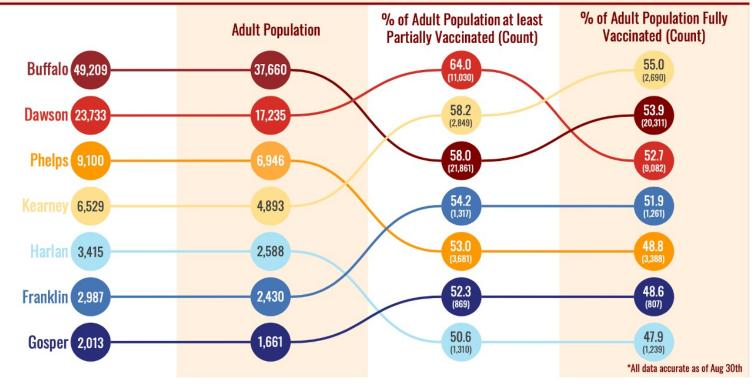
- 1. As of Aug 30, 2021, 42% of TRPHD's total population and 50% of all eligible residents (12 years and over) are fully vaccinated.
- 2. Vaccination rates across the health district have picked up over the past 4 weeks after 3 months of declining signups. Less than 6000 new persons signed up for vaccination shots between May-July. However, over 3000 residents of TRPHD received their first dose of COVID vaccine in August.
- 3. As of August 30, over 53% of all adults (18+ years) and 84% of all residents aged 65 years or more have been fully vaccinated.
- 4. There is fairly robust evidence that two doses of the mRNA vaccine is highly effective in protecting people from newer COVID variants (like delta, gamma variants). TRPHD <u>strongly</u> <u>urges all residents to avail of the full vaccination schedule (1 or 2 doses as indicated) through</u> <u>the health department or their clinic provider</u>.
- 5. Two Rivers Health Department has scheduled mobile vaccination clinics 5 days a week at 9 different sites across the district to focus on areas of potential shortfall., the schedule for the clinics can be found at https://www.trphd.org/covid-19/event-calendar.html.

¹ For details on eligible persons by county, see appendix 1



- Vaccine formulations by Pfizer and Moderna (2 doses) and Johnson & Johnson (single dose) are calculated accordingly
- Each county is depicted by a colored circle, and the relative position of each corresponds to the proportion vaccinated. Actual numbers (count) are included in parenthesis.
- Data described from **Dec 15, 2020 Aug 23, 2021**. **All adults (18 years and over) residents** of the seven counties years are included.
- Overall, 52.8% of the adult (18+) population in Two Rivers Health District is now fully vaccinated; 55.1% have received at least one dose of COVID vaccine.

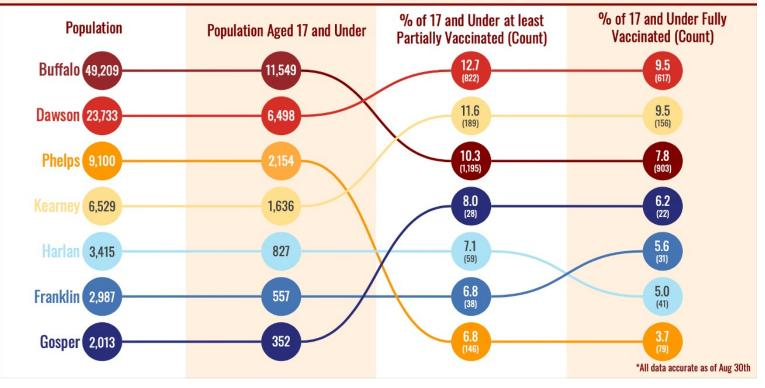
Vaccinations of Adult Population (18+) in TRPHD





- Vaccine formulations by Pfizer and Moderna (2 doses) and Johnson & Johnson (single dose) are calculated accordingly
- Each county is depicted by a colored circle, and the relative position of each corresponds to the proportion vaccinated. Actual numbers (count) are included in parenthesis.
- Data is described from **Dec 15**, **2020 Aug 23**, **2021**. All residents of the seven counties **aged 0-17** years are included.
- <u>Overall, 8% of those aged 0-17 years in Two Rivers Health District are now fully vaccinated;</u> <u>10.7% have received at least one dose of COVID vaccine.</u>

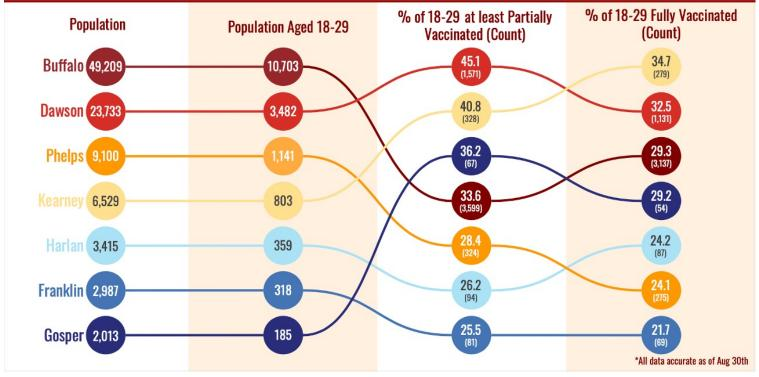
Vaccinations of 17 and Under in TRPHD





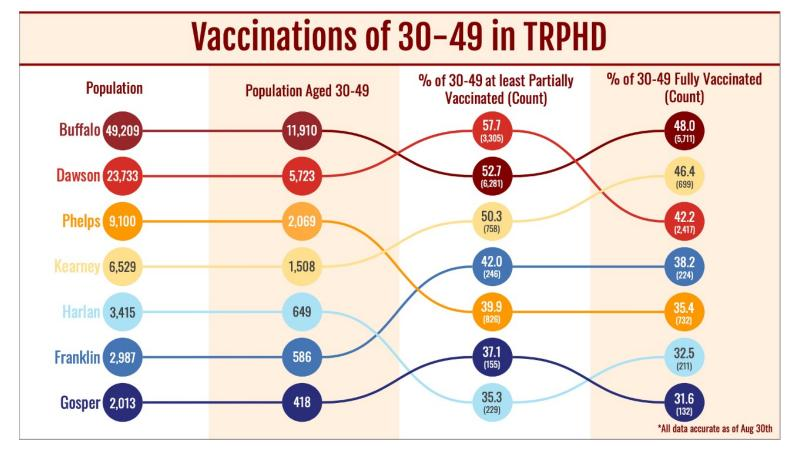
- Vaccine formulations by Pfizer and Moderna (2 doses) and Johnson & Johnson (single dose) are calculated accordingly
- Each county is depicted by a colored circle, and the relative position of each corresponds to the proportion vaccinated. Actual numbers (count) are included in parenthesis.
- Data is described from **Dec 15, 2020 Aug 23, 2021**. All residents of the seven counties **aged 18-29** years are included.
- <u>Overall, 29.6% of those aged 18-29 years in Two Rivers Health District are now fully vaccinated;</u> 33.5% have received at least one dose of COVID vaccine.

Vaccinations of 18-29 in TRPHD



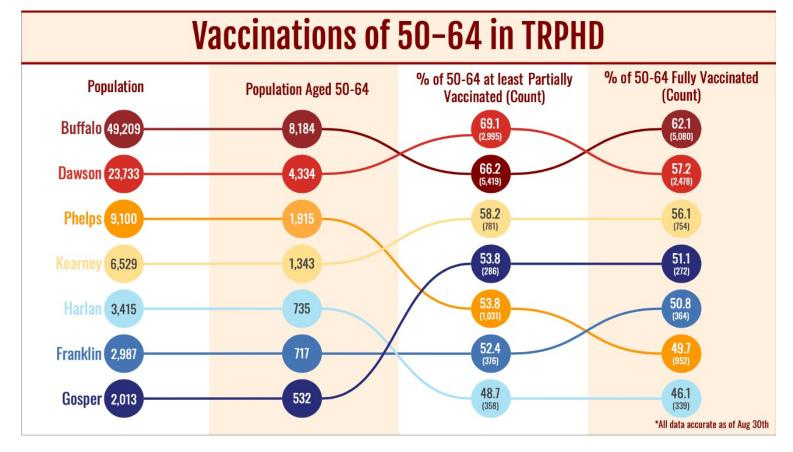


- Vaccine formulations by Pfizer and Moderna (2 doses) and Johnson & Johnson (single dose) are calculated accordingly
- Each county is depicted by a colored circle, and the relative position of each corresponds to the proportion vaccinated. Actual numbers (count) are included in parenthesis.
- Data is described from **Dec 15, 2020 Aug 30, 2021**. All residents of the seven counties **aged 30-49** years are included.
- <u>Overall, 44.4% of those aged 30-49 years in Two Rivers Health District are now fully vaccinated;</u> <u>48.3% have received at least one dose of COVID vaccine.</u>



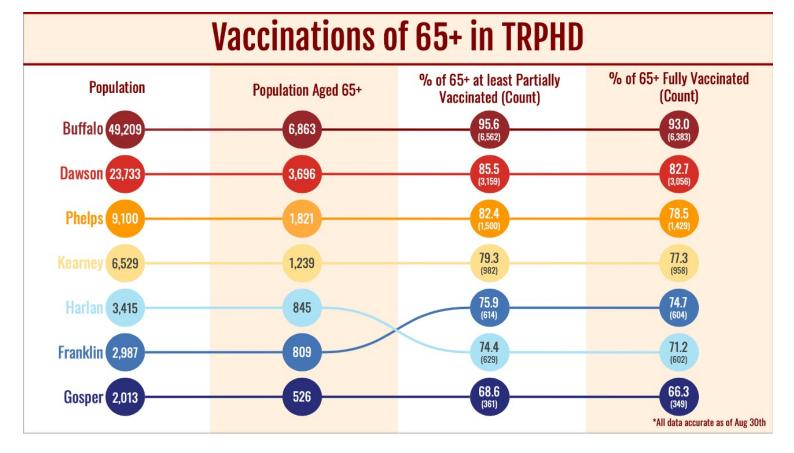


- Vaccine formulations by Pfizer and Moderna (2 doses) and Johnson & Johnson (single dose) are calculated accordingly
- Each county is depicted by a colored circle, and the relative position of each corresponds to the proportion vaccinated. Actual numbers (count) are included in parenthesis.
- Data is described from **Dec 15**, **2020 Aug 30**, **2021**. All residents of the seven counties **aged 50-64** years are included.
- <u>Overall, 57.7% of those aged 50-64 years in Two Rivers Health District are now fully vaccinated;</u> 59.7% have received at least one dose of COVID vaccine.



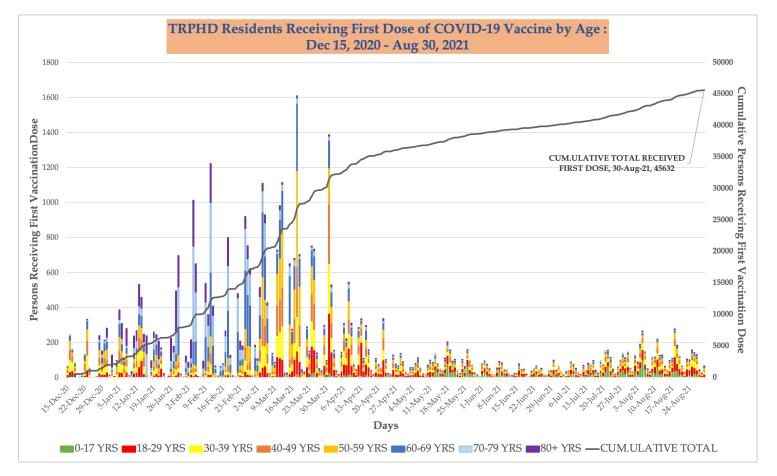


- Vaccine formulations by Pfizer and Moderna (2 doses) and Johnson & Johnson (single dose) are calculated accordingly
- Each county is depicted by a colored circle, and the relative position of each corresponds to the proportion vaccinated. Actual numbers (count) are included in parenthesis.
- Data is described from **Dec 15, 2020 Aug 30, 2021**. All residents of the seven counties **aged 65 years and over** are included.
- <u>Overall, 83% of those aged 65+ years in Two Rivers Health District are now fully vaccinated;</u> 84.2% have received at least one dose of COVID vaccine.





- The graph below describes the total number of persons who received their first dose of COVID-19 vaccine from **December 15, 2020 August 30, 2021.** The graph depicts persons who received their **first dose** of vaccine (all vaccines, incl. Pfizer, Moderna, Johnson & Johnson), further divided by age. The running line describes the **cumulative number of people receiving first doses of vaccine** in the same time.
- Graph may be read thus (for eg): "In early February & March, persons getting the first dose of COVID vaccine rose steadily, mainly among those aged 60 years or more. In the past month, the number of people receiving the first dose of COVID vaccine has roughly doubled."





• As of Aug 30, 2021, 42% of TRPHD's entire population has been fully vaccinated. Details of **vaccination rates by age** in each of the seven counties in Two Rivers Health District is shown. The legend for color codes used is displayed below. Percentages have been rounded off to the nearest whole number.

	BUFFALO	DAWSON	FRANKLIN	GOSPER	HARLAN	KEARNEY	PHELPS	TRPHD
0-17 YRS	8%	10%	6%	6%	5%	10%	4%	8%
18-29 YRS	29%	32%	22%	30%	24%	35%	24%	30%
30-39 YRS	42%	38%	37%	24%	36%	37%	35%	40%
40-49 YRS	55%	47%	40%	41%	29%	59%	35%	50%
50-59 YRS	60%	52%	42%	43%	43%	51%	47%	54%
60-69 YRS	77%	74%	63%	69%	59%	71%	62%	72%
70-79 YRS	96%	87%	87%	55%	87%	80%	90%	89%
80+ YRS	88%	76%	77%	76%	58%	69%	73%	79%
ALL AGES	43%	41%	43%	41%	37%	44%	38%	42%

0% - 33%	Less than 1/3rd fully vaccinated			
34% - 50%	1/3rd to 1/2 fully vaccinated			
50%- 74%	1/2 to $3/4$ ths fully vaccinated			
75% & higher Over 3/4ths fully vaccinated				



APPENDIX 1

Background

The Two Rivers Public Health Department (TRPHD) covers 7 counties in central Nebraska, reaching 96,986 people who live and work in the health district spread across roughly 4663 square miles. Over three quarters of residents live in Buffalo and Dawson county, a tenth live in Phelps county, and the remaining 15% is spread somewhat comparably among the four counties of Kearney, Harlan, Franklin and Gosper in decreasing order of population. The largest cities are Holdrege (pop. 5408), Lexington (pop. 10115) and Kearney (pop. 33867) meaning that well over half the residents of TRPHD live in three cities, and over a third are in Kearney alone. The population of all 7 counties in TRPHD are shown below.

County	Population		
Buffalo	49209		
Dawson	23733		
Franklin	2987		
Gosper	2013		
Harlan	3415		
Kearney	6529		
Phelps	9100		
TRPHD total	96986		
Nebraska state	1,934,408		
United States	328,239,523		

Vaccine-eligible population

The total COVID-19 vaccine-eligible population of Two Rivers Health District is currently about 81,216. This includes all residents over the age of 12 years living in the seven counties that make up the district. The table below describes the eligible population in each of the seven counties divided by age category.

	12-29 YRS	30-49 YRS	50-64 YRS	65+ YRS	TOTAL(12+ YRS)
TRPHD	24794	22863	17760	15799	81216
BUFFALO	14,314	11910	8184	6863	41,271
DAWSON	5,750	5723	4334	3696	19,503
FRANKLIN	515	586	717	809	2,627
GOSPER	333	418	532	526	1,809
HARLAN	625	649	735	845	2,854
KEARNEY	1,385	1508	1343	1239	5,475
PHELPS	1,872	2069	1915	1821	7,677